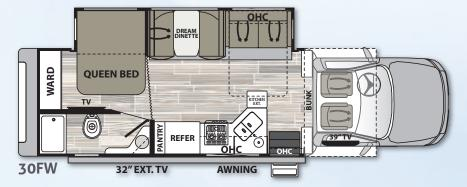


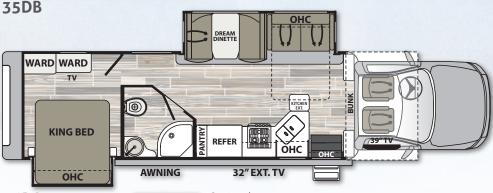
5 SElisata

ISATA 5 SERIES

In the Isata 5 Series driver's seat, you'll enjoy the confidence that comes with the control, comfort, and stability of the Ram 5500. Meanwhile, everywhere you look you'll see the extra touches – including cut and buffed paint, RV-friendly features, and ambient lighting. So wherever your journeys take you – along the busy highway or up the mountain pass, (or even on the "roads less traveled" with the optional 4x4 chassis), the Isata 5 Series will provide freedom and comfort like nothing else on the road.







36DS



STANDARD FEATURES & OPTIONS

CHASSIS

- Ram[®] 5500 SLT Chassis
- Cummins® 6.7L 16 Turbo Diesel Engine (325hp/750 ft.-lbs. of Torque)
- AISIN® HD 6-Speed Automatic Transmission
- 52-Gallon Fuel Tank
- 9-Gallon Diesel Exhaust Fluid Tank
- Trailer Hitch (10,000 Tow lbs.) with 7-Way Round Tow Connection*
- Ram® OEM Trailer Brake Control
- Cummins® Smart Exhaust Brake System
- Ram® ESC Suspension and Stability Package
- Momentary Battery Booster Switch for Connecting Chassis and House Batteries
- Dual 12V Chassis Batteries
- Dual 220-Amp Alternators (440 Total Amps)
- 4-Wheel ABS
- B-20 Bio Diesel Capability
- Ram® 50KSI Chassis Construction
- Engine Block Heater
- Aluminum Running Boards
- Front and Rear Tires: 225/70R19.5G (All Position Front And Rear Traction)
- Single Front Wheels: Aluminum (19.5" x 6.0")
 *Outside Rims are Polished
- Dual Rear Wheels: Aluminum (19.5" x 6.0")
 *Outside Rims are Polished
- 4.88 Rear Axle Ratio
- Daytime Running Lights
- Leatherette Reclining Driver and Passenger Seats with Armrest
- Power Driver Seat
- 8.4" Touch Screen Dash Radio with U-Connect®, Hands-Free Voice Command with Bluetooth®, Sirius/XM® Radio-Ready, Media Hub (SD, USB, AUX), Six (6) Speakers, and Apple® CarPlay™/Android® Auto™ Functionality

- Backup and Side View Cameras
- Navigation-Capable (Contact your Local Ram Dealer for GPS Module Pricing and Installation)
- 12V and USB Accessory Ports
- Temperature/Compass Gauge with Traveler/Mini-Trip Computer
- Cruise Control
- Adjustable Steering Column
- Power and Heated Exterior Mirrors with Courtesy Lamps and Turn Signals
- Power Windows and Locks
- 3-Point Seat Belts
- Front Safety Airbags
- Drink Holders

CONSTRUCTION

- 2" Aluminum-Framed, Laminated Sidewalls with Block Foam Insulation
- Gel-Coat Fiberglass Walls
- Aluminum-Framed Floor
- Aluminum-Framed Roof Trusses
- Crowned, One-Piece Fiberglass Roof
- Foil-Lined Ductwork Throughout
- Fiberglass Front Cap, Rear Cap, and Front Wing Panels
- Automatic, 4-Point Hydraulic Leveling Jacks
- Dark-Tinted, Frameless Windows
- Seamless Rotocast Storage Compartments with LED Lighting
- Side-Hinged, Locking Aluminum Exterior Storage Doors with Paddle Latches
- Electric Slide System

EXTERIOR

- Custom Full Body Paint Package
- Premium Cut and Buffed Paint Finish
- Front-End Diamond Shield® Paint Protection

FULL BODY PAINT PACKAGES With Front-End Diamond Shield



COSMIC BLUE



KHAKI

- Dual-Pitch, Armless Patio Awning with LED Lighting and Motion-Activated Retraction
- Slideout Toppers
- LED Patio Light
- Entry Door with Rotary Latch; Dark-Tinted, Frameless Window; and Integrated Shade
- Keyless Entry Touch Pad at Entry Door
- Lighted Acrylic Entry Grab Handle
- Power Entry Steps
- Exterior Wall-Mounted Entertainment Center with 32" LED TV, AM/FM/CD/DVD Module, and Two (2) Speakers
- Front and Rear LED Clearance and Marker Lighting
- Rear LED Docking Lights

INTERIOR

- Front Cab-Over Bunk Area with Mattress (50" x 80")
- Premium Vinyl Flooring Throughout
- Deluxe Carpet with Pad in Living Area Slide Room(s)
- Soft-Touch Padded Vinyl Ceiling
- LED Recessed Ceiling Lights
- Booth Dinette
- Coordinating Window Treatments
- Blackout Roller Shades
- Hardwood Shaker-Style Cabinetry
- Full Extension, Soft-Closing Drawer Guides (Where applicable)
- Hidden Hinges
- 39" LED TV (Living Area)
- JBL® 2.1 Sound Bar with Smart Blu-Ray® Player (Living Area)
- Entry with Non-Skid Rubber Steps and Risers
- Privacy Curtain for Cab-Over Bunk
- Thermal, Reflective Front Privacy Shades
- USB Charging Ports

KITCHEN

- 16 cu. ft. Residential Refrigerator with Ice Maker (Double-Door and Stainless Steel)
- Sealed Gas Range with Glass Cover
- Convection Microwave Oven
- Solid Surface Countertops
- Stainless Steel Double-Bowl Sink with Covers
- Residential Stainless Steel Spring Gooseneck
- Pantry (Floor plan specific)
- Under-Cabinet Lighting
- Kitchen Trash Can
- MaxxAir® Power Vent with Built-In Rain Cover and Remote

BEDROOM OR BUNK AREA

- King Bed (67" x 75") with Gel-Infused Memory Foam Mattress (36DS)
- Queen Bed (60" x 75") with Gel-Infused Memory Foam Mattress (35DB and 30FW)
- Deluxe Padded Headboard (Floor plan specific)
- Designer Bedding Package
- 32" LED TV
- Cedar-Lined Wardrobe
- LED Reading Lights
- USB Charging Ports
- Upper Bunk Bed (28" x 76") and Lower Bunk Jackknife Sofa (35DB)
- LED TV in Bunk Bed Area (35DB)

BATHROOM

- ABS Shower
- Shower Skylight
- Oxygenics Body Spa® RV Shower Head
- Residential Faucet with Sink
- Porcelain Electronic-Flush Macerator Toilet (N/A - 30FW)
- Porcelain Foot-Flush Toilet (30FW)
- MaxxAir® Power Vent with Built-In Rain Cover and Remote

UTILITIES

- Dual 12V Group 27 AGM Deep-Cycle, Maintenance-Free Batteries
- Multiplex® Wiring with Touch Screen Command Center, Back-Lit Switch Panels, and Bluetooth® Smart Phone App Control
- 4x4 HDMI Matrix
- Battery Disconnect
- 50-Amp Service
- 2.800W Pure Sine Wave Inverter/Charger (3.900 Peak Watts)
- 6kW Onan® Diesel Generator with Auto Transfer Switch (Mounted on Isolator Pads)
- Automatic Generator Start
- Dual Ducted, Low-Profile 15,000-BTU Air Conditioners with Heat Strip
- 42.000-BTU LP Furnace with Electronic Ignition
- 60,000-BTU Truma® Agua Go Comfort[™] On-Demand Water Heater (LP)
- Thermostatically-Controlled Heating and Cooling
- 20.3-Gallon LP Tank (WC)
- LP Ouick Connect
- Water Filtration System
- Exterior Shower in Service Bay
- Exterior GFCI Receptacle
- Winegard® ConnecT 2.0™ Dome Antenna (WiFi Extender, 4G LTE, Omnidirectional HD OTA, FM, SIM Card Port)
- Cable TV/Satellite Hookup in Service Bay
- Black Tank Flush
- Furnace-Heated Utility Compartment
- Enclosed and Furnace-Heated Holding Tanks
- Upgraded 12V On-Demand Water Pump (4 Gallons per minute)
- Carbon-Monoxide, LP, and Smoke Detectors
- Fire Extinguisher

OPTIONS

- Factory 4-Wheel Drive (N/A 35DB)
- Solar Panels Two 100 Watt with 30 Amp Controller
- 9 cu ft. 2-Way Refrigerator with Ice Maker in Place of Standard Refrigerator and Side Pantry
- Dual Reclining Theater Seats in Place of Sofa
- 8kW Onan® Diesel Generator with Auto Transfer Switch
- Winegard® In-Motion T4 Satellite (Dish® SD-HD, DirecTV® SD, BellTV® SD-HD)

| Dimensions: | 30FW | 35DB | 36DS |
|-------------------------|------------------|------------------|------------------|
| GVWR | 19,500 lbs. | 19,500 lbs. | 19,500 lbs. |
| GCWR | 37,500 lbs. | 37,500 lbs. | 37,500 lbs. |
| GAWR - Front | 7,000 lbs. | 7,000 lbs. | 7,000 lbs. |
| GAWR – Front (4x4) | 7,250 lbs. | 7,250 lbs. | 7,250 lbs. |
| GAWR – Rear | 13,500 lbs. | 13,500 lbs. | 13,500 lbs. |
| Overall Length | 32′ 1″ | 36′ 5″ | 36′ 5″ |
| Exterior Width | 96" | 96" | 96" |
| Wheelbase | 237.5" | 264.5" | 264.5" |
| Overall Exterior Height | | | |
| (w/15,000 BTU Roof A/C) | 12′ 4″ | 12′ 4″ | 12′ 4″ |
| Interior Height | 82" | 82" | 82" |
| Fuel Capacity | 52 Gal. | 52 Gal. | 52 Gal. |
| Water Capacities (Gal.) | | | |
| Fresh/Gray/Black | 78/42/42 | 95/42/42 | 95/42/42 |
| LPG Capacity (WC) | 20.3 Gal./86 lb. | 20.3 Gal./86 lb. | 20.3 Gal./86 lb. |
| Awning Length | 16' | 10' | 16' |

All information contained in this brochure is believed to be accurate at the time of publication. Please refer to our website for the most current product information

GVWR (Gross Vehicle Weight Rating) - is the maximum permissible weight of the unit when fully loaded. It includes all weights, inclusive of all fluids, occupants, cargo, optional equipment and accessories. For safety and product performance do NOT exceed the GVWR.

GCWR (Gross Combined Weight Rating) - is the maximum permissible loaded weight of your motorhome and any towed trailer or towed vehicle. Actual GCWR of this vehicle may be limited by the sum of the GVWR and the installed hitch receiver maximum capacity rating; see hitch rating label for detail. GAWR (Gross Axle Weight Rating) - is the maximum permissible weight, including cargo, fluids, optional equipment and accessories that can be safely supported by each axle

UVW (Unloaded Vehicle Weight)* - is the typical weight of the unit as manufactured at the factory. It includes all weight at the unit's axle(s), including full fuel, all fluids and LP Gas. The UVW does not include cargo, fresh potable water, additional optional equipment or dealer installed accessories *Estimated Average based on standard build optional equipment.


CCC (Cargo Carrying Capacity)** - is the amount of weight available for fresh potable water, cargo, passengers, additional optional equipment and accessories. CCC is equal to GVWR minus UVW. Available CCC should accommodate fresh potable water (8.3 lbs per gallon). Before filling the fresh water tank. empty the black and gray tanks to provide for more cargo capacity.

**Estimated average based on standard build optional equipment.

Each Forest River RV is weighed at the manufacturing facility prior to shipping. A label identifying the unloaded vehicle weight of the actual unit and the cargo carrying capacity is applied to every Forest River RV prior to leaving our facilities.

The load capacity of your unit is designated by weight, not by volume, so you cannot necessarily use all available space when loading your unit.

Actual towing capacity is dependent upon your particular loading and towing circumstances, which includes the GVWR, GAWR and GCWR as well as adequate trailer brakes. Please refer to the Operator's Manual of your vehicle for further towing information.



SUNSET

GRANITE





Isata 5 Series

DÉCOR SELECTIONS

SEASHORE



Main

PEBBLE



Main

ESPRESSO



Main

Isata 5 Series Customer Driven – Inside and Out





DIFFERENT BY DESIGN

2745 Northland Dr. ■ Elkhart IN 46514 888-295-7859 ■ www.dynamaxcorp.com



All information contained in this brochure is believed to be accurate at the time of publication. However, during the model year, it may be necessary to make revisions and Forest River, Inc., reserves the right to make all such changes without notice, including prices, colors, materials, equipment and specifications as well as the addition of new models and the discontinuance of models shown in this brochure. Therefore, please consult with your Forest River dealer and confirm the existence of an materials, design or specifications that are material to your purchase decision. 2018 Dynamax, a Division of Forest River, Inc., a Berkshire Hathaway company. All Rights Reserved. 6/18

Cabinets



Factory Video Tour

https://www.youtube.com/watch?v=q5cG43PD7SE

Paint Video

https://www.youtube.com/watch?v=sLgLoR26jfs

Dynamax Owner "Digital Kit" App Now you can have your Owner's Manual with you wherever you are. Download our FREE App from the App Store or Google Play and you'll have the information right at your fingertips.



Learn More

Scan this barcode using a QR Reader on your smart phone to learn more about Forest River.





PRE-DELIVERY INSPECTION FACILITY

20,000 square feet of quality assurance. The bare essentials for a premium product. This state-of-the-art facility gives immediate daily feedback to production for quality assurance in every unit built.





CUSTOMER SATISFACTION



www.ForestRiverBuyLocal.com

Your Authorized Isata 5 Series Dealer