



WINDSPORT®

The sounds of laughter, smiles on their face and this trip just started. Yeah, this is going to be an unforgettable summer.

This is why we're here. Let the 2020

Windsport® bring a smile to your face.



EXTERIOR OPTIONS



FRENCH BLUE THD-MAX



SPANISH GOLD WHD-MAX



PARIS NIGHT PARTIAL-PAINT WHD-MAX



SEVILLE PARTIAL-PAINT WHD-MAX



TRITON° V10 ENGINE

The 6.8L V10 engine has a proven track record of durability and low-hassle maintenance. Extremely smooth running with a commanding 320-horsepower and 460 lb.-ft. of torque.

POWER 4-WHEEL DISC ANTI-LOCK BRAKES

Maintains brake balance in heavy use and varying road conditions. Reduces wheel lock up and helps maintain superior steering control.

TORQSHIFT™ 6-SPEED AUTOMATIC TRANSMISSION

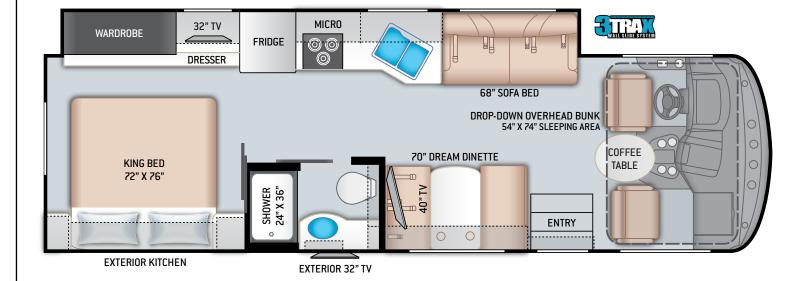
Provides crisp, firm and quick shifting without sacrificing driver comfort.

LIMITED WARRANTY

The Ford® Motorhome Chassis has a Limited Warranty for 3 years or 36,000 miles and a Powertrain Limited Warranty for 5 years or 60,000 miles, whichever comes first.

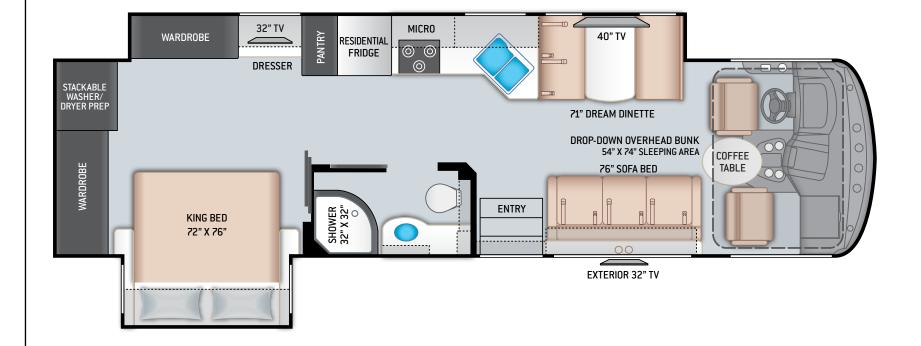






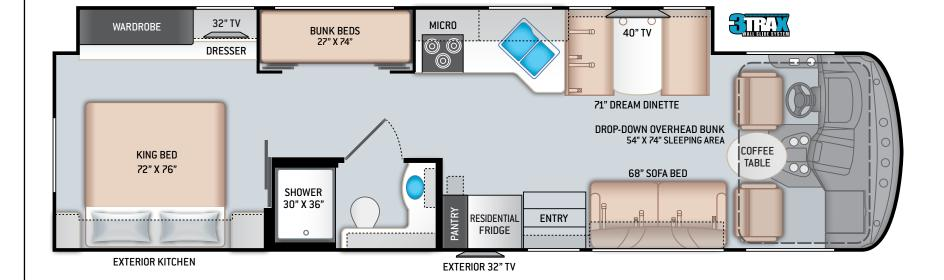
29M

SPECIFICATIONS CHASSIS Ford GROSS VEHICLE (GVWR) 18,000 23,000 GROSS COMBINED (GCWR) WHEEL BASE 190" 30'-8" EXTERIOR LENGTH (W/O LADDER) EXTERIOR HEIGHT (W/AC) 12'-2" EXTERIOR WIDTH (W/O MIRRORS) 99" INTERIOR HEIGHT (LIVING AREA) 84" **AWNING SIZE** 18' FUEL (GAL) 80 88 LPG (LBS) FRESH/WASTE/GRAY WATER (GAL) 50 / 40 / 40 WATER HEATER (GAL) **FURNACE (BTUS)** 35,000 **EXTERIOR STORAGE CAPACITY** 64 (CU. FT.) HITCH WEIGHT RATING (LBS) 8,000



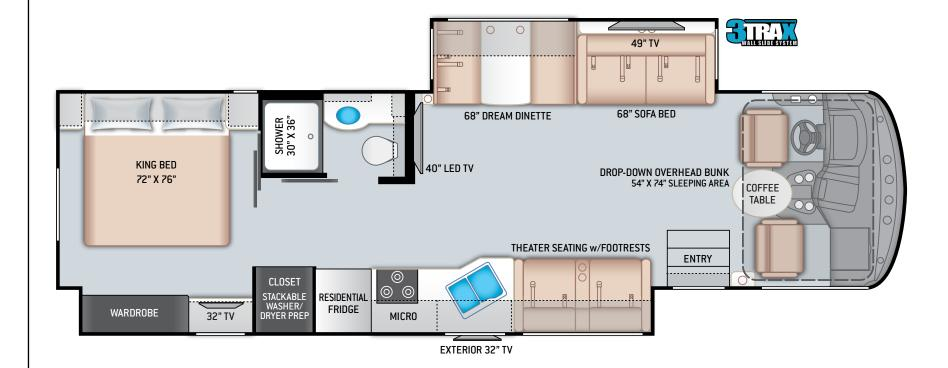
33X

SPECIFICATIONS CHASSIS Ford **GROSS VEHICLE (GVWR)** 20,500 26,000 GROSS COMBINED (GCWR) WHEEL BASE 228" EXTERIOR LENGTH (W/O LADDER) 34'-8" EXTERIOR HEIGHT (W/AC) 12'-2" 99" **EXTERIOR WIDTH (W/O MIRRORS)** 84" INTERIOR HEIGHT (LIVING AREA) **AWNING SIZE** 18' **FUEL (GAL)** 80 88 LPG (LBS) FRESH/WASTE/GRAY WATER (GAL) 50 / 40 / 47 WATER HEATER (GAL) 6 **FURNACE (BTUS)** 35,000 EXTERIOR STORAGE CAPACITY 103 (CU. FT.) HITCH WEIGHT RATING (LBS) 8,000



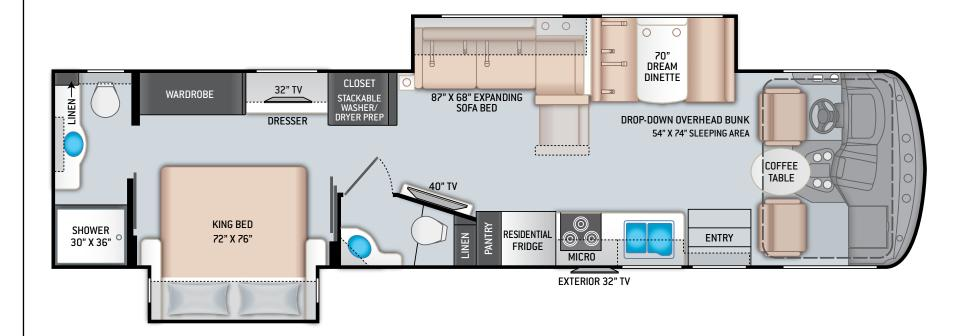
34)

SPECIFICATIONS CHASSIS Ford **GROSS VEHICLE (GVWR)** 22,000 26,000 GROSS COMBINED (GCWR) WHEEL BASE 242" EXTERIOR LENGTH (W/O LADDER) 35'-7" EXTERIOR HEIGHT (W/AC) 12'-2" 99" **EXTERIOR WIDTH (W/O MIRRORS)** 84" INTERIOR HEIGHT (LIVING AREA) **AWNING SIZE** 18' **FUEL (GAL)** 80 88 LPG (LBS) FRESH/WASTE/GRAY WATER (GAL) 50 / 40 / 40 WATER HEATER (GAL) 6 **FURNACE (BTUS)** 35,000 EXTERIOR STORAGE CAPACITY 102 (CU. FT.) HITCH WEIGHT RATING (LBS) 8,000



34R


SPECIFICATIONS CHASSIS Ford **GROSS VEHICLE (GVWR)** 22,000 26,000 GROSS COMBINED (GCWR) WHEEL BASE 242" EXTERIOR LENGTH (W/O LADDER) 36' EXTERIOR HEIGHT (W/AC) 12'-2" **EXTERIOR WIDTH (W/O MIRRORS)** 99" 84" INTERIOR HEIGHT (LIVING AREA) **AWNING SIZE** 18' **FUEL (GAL)** 80 88 LPG (LBS) FRESH/WASTE/GRAY WATER (GAL) 50 / 40 / 40 WATER HEATER (GAL) 6 **FURNACE (BTUS)** 35,000 EXTERIOR STORAGE CAPACITY 109 (CU. FT.) HITCH WEIGHT RATING (LBS) 8,000



35M

SPECIFICATIONS CHASSIS Ford **GROSS VEHICLE (GVWR)** 22,000 26,000 GROSS COMBINED (GCWR) WHEEL BASE 242" EXTERIOR LENGTH (W/O LADDER) 36'-9" EXTERIOR HEIGHT (W/AC) 12'-2" 99" **EXTERIOR WIDTH (W/O MIRRORS)** 84" INTERIOR HEIGHT (LIVING AREA) **AWNING SIZE** 18' **FUEL (GAL)** 80 88 LPG (LBS) FRESH/WASTE/GRAY WATER (GAL) 50 / 40F-39R / 40F-39R WATER HEATER (GAL) **FURNACE (BTUS)** 35,000 **EXTERIOR STORAGE CAPACITY** 112 (CU. FT.) HITCH WEIGHT RATING (LBS) 8,000

INTERIOR OPTIONS























SPECIAL FEATURES



Winegard® ConnecT™ 2.0 4G LTE Router and WiFi Extender



10" Touchscreen AM/FM Dash Radio with Navigation, Back-up Monitor and Bluetooth®



Multiplex Wiring Control System with 7" Touchscreen



Solar Prep -Includes Solar Controller



Exterior TV on Manual Swivel with Sound Bar



Pet-Link™ Multi-Purpose Tie-Down



Power Drop-Down Hide-Away Overhead Bunk with Cotton Cloud™ Mattress and Bunk Ladder



SiriusXM® Radio



FEATURED HIGHLIGHTS

CONSTRUCTION & EXTERIOR

- Ford® F-53 Chassis 6.8L Triton® V10 Engine, 320HP, 460 lb.-ft. Torque – TorqShift® 6-Speed Automatic with Overdrive Transmission
- One-Piece Fiberglass Front & Rear Caps
- One-Piece Windshield
- HD-MAX® Exterior with Graphics Package
- Rotocast Storage Compartments
- * Side-Hinged Flush Mount Radius Compartment Doors
- Premium One-Piece TPO Roof
- Automatic Leveling Jacks with Touchpad Controls
- Legless Lateral Power Patio Awning with Integrated LED Lighting
- Power Entry Door Awning (34R)
- 3TRAX® Wall Slide System (29M, 34J &34R)
- Slideout Room Topper Awning(s)
- Pet-Link™ Multi-Purpose Tie-Down
- Electric Entry Step
- Roof Ladder
- Frameless Windows
- 8,000-lb. Trailer Hitch with 7-pin Round Connector

CONSTRUCTION & EXTERIOR OPTIONS

- ◆ Partial Paint on HD-MAX® Exterior with Graphics Package
- Frameless Dual Pane Windows

AUTOMOTIVE & COCKPIT

- 10" Touchscreen Dash Radio with Bluetooth®, iGo Primo™ Navigation & SiriusXM® Radio
- Back-Up Monitor
- Heated/Remote Exterior Mirrors with Integrated Side View Cameras
- Reclining/Swivel Leatherette Captain's Chairs with Stow-Away Coffee Table
- Power Driver's Seat
- Emergency Engine Start Switch
- Generator Start Switch
- Tilt Steering Wheel
- Cruise Control
- Dash Fans
- Map Lights
- Fog Lights
- Conversation Mirrors in Front Overhead Cabinets
- Power Privacy Shade & Sunvisor at Windshield
- Privacy Curtain on Side Windows
- Dash Workstation with 110-volt & 12-volt Outlets
- 19.5" Tires with Stainless Steel Wheel Liners
- Valve Stem Extenders on Rear Wheels
- Power Drop-Down Hide-Away Overhead Bunk with Cotton Cloud™ Mattress & Bunk Ladder

- Rubber Tread Entry Steps with Lighted Step Well
- Residential Vinyl Flooring
- 84" Interior Ceiling Height
- LED Lighting
- Ceiling Ducted Air Conditioning System
- Raised Panel Upper Cabinet Doors with Nickel Finish Hardware & Glass Inserts on Select Doors
- ◆ Dream Dinette® Booth with Cup Holders
- Dinette Storage Drawer (N/A 29M)
- Leatherette Sofa Bed (N/A 35M)
- Leatherette Expanding Sofa Bed (35M)
- Leatherette Theater Seats with Integrated Footrests (34R)
- Window Privacy Shades

INTERIOR OPTIONS

- Single Child Safety Tether in Dinette
- Leatherette Theater Seats with Integrated Footrests (33X)

KITCHEN

- Double Door Refrigerator (29M)
- 11 cu. ft. Residential Refrigerator with Ice Maker (33X, 34J, 34R & 35M)
- 3-Burner Gas Cooktop/Oven with Bi-Fold Glass Cover
- 30" Over-the-Range Microwave Oven
- Decorative Glass & Tile Backsplash

- Solid Surface Countertops & Pressed Laminate Dinette Countertop
- Large Double Stainless Steel Bowl Sink with Single Handle Faucet & Pull-Down Sprayer
- Pantry (33X, 34J & 35M)
- 12-volt Attic Fan with Cover

BEDROOM & BATHROOM

- King Size Bed
- Designer Headboard, Bedspread & Pillow Shams
- Bunk Beds in Hallway Slideout (34J)
- Foot Flush Porcelain Toilet
- Shower with Glass Door
- 110-volt Outlet on Inverter for CPAP Machine

BEDROOM & BATHROOM OPTIONS

 12-volt Attic Fan with Cover in Bedroom (29M – N/A when Dual 13,500 BTU Roof Air Conditioners is Optioned)

ENTERTAINMENT

- 49" TV in Living Area (34R)
- 40" TV in Living Area
- 32" TV in Bedroom

- Blu-Ray Player in Living Area
- ◆ 15.5" & 24" TVs & DVD Player in Bunk Bed Area (34J)
- ◆ Exterior 32" TV on Manual Swivel with Bluetooth® Soundbar
- USB Charging Ports Bedroom & Living Area
- Speakers in Sofa Overhead
- HDMI Video Distribution
- Cable TV Ready
- ◆ Digital TV Antenna
- Winegard® ConnecT™ 2.0 4G LTE Router & WiFi Extender
- Exterior Kitchen with Refrigerator & Sink (29M & 34J)

ELECTRICAL & PLUMBING

- Onan® RV QG 4000 Gas Generator & 30-amp Detachable Shoreline Power Cord with 15,000 BTU Front Roof Air Conditioner (29M)
- Onan® RV QG 5500 Gas Generator & 50-amp Detachable Shoreline Power Cord, with Dual 13,500 BTU Roof Air Conditioners (33X, 34J, 34R & 35M)
- Solar Prep Includes Solar Controller
- Exterior LP Connection
- Second Auxiliary House Battery
- Battery Tray that Holds up to (4) Four Batteries (33X, 34J, 34R & 35M)

- 1000-watt Inverter (29M)
- 1800-watt Inverter (33X, 34J, 34R & 35M)
- Automatic Generator Start
- Battery Disconnect Switch
- Multiplex Wiring Control System with 7" Touchscreen
- ◆ 6-gallon DSI Gas/Electric Water Heater
- Water Heater Bypass System
- Enclosed & Heated Holding Tanks (34J. 34R & 35M)
- Enclosed Holding Tanks with Heat Pads (29M & 33X)
- * 360° Siphon® RV Holding Tank Vent Cap
- Black Tank Flush System
- 1" Fresh Water Tank Drain
- * Stackable Washer/Dryer Prep (33X, 34R & 35M)
- Outside Shower
- Systems Control Center

ELECTRICAL & PLUMBING OPTIONS

 Onan® RV QG 5500 Gas Generator & 50-amp Detachable Shoreline Power Cord, with Dual 13,500 BTU Roof Air Conditioners (29M)

For a complete listing of available features, visit thormotorcoach.com/windsport.





Made to fit.

IMPORTANT-PLEASE READ: This brochure reflects product design, fabrication, material, components and specifications at the date of printing, which date is disclosed below. Please visit us online at ThorMotorCoach.com or consult with your selling dealership for the latest in standards, options, specification and technical information. Photographs in the brochure may depict optional equipment or may only be available in certain floor plans. Components, appliances and the chassis may have been manufactured in a calendar year before the vehicle's designated model year. All capacities are approximate. The actual length of the vehicle may differ from that indicated in the brochure due to variances in the manufacturing processes and/or installed components. All dry weights are based on standard model features and do not include optional features or equipment. Component part and appliance manufacturers issue limited warranties covering portions of the vehicle not covered under the limited warranty we issue. Copyright Thor Motor Coach, Inc. © MY 7/01/19









