FORESTER BY FOREST RIVER





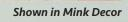
.1

CONTRACTO





3051



The Forest River Forester is proud to be the best value Class C vehicle in the market place.

VARCENTO



1

12

Multi-Layered Laminated Roof System

- 1. Crowned Fiberglass Roof
- 2. Luan Decking
- 3. Block Foam Insulation
- 4. A/C Ducts
- 5. 1.5" Tubular Aluminum Framing
- 6. Interior Ceiling Material

2-Inch Vacuum-Bond Laminated Sidewalls

- 7. Decorative Interior Wall Board
- 8. 1.5" Tubular Aluminum Framing
- 9. EGS Metal Backers
- **10.** Block Foam Insulation
- **11.** Opening Framed In Aluminum
- 12. Superlite Composite Azdel
- 13. Gelcoat Fiberglass Exterior

Vacuum-Bond Laminated Floor System

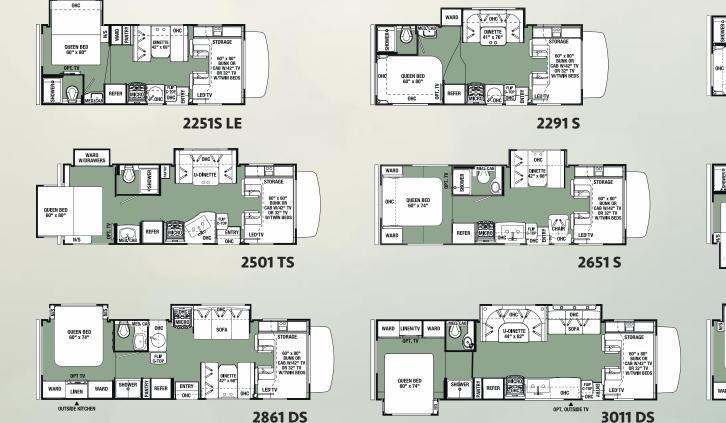
- 14. Fiberglass Bottom Board
- 15. Block Foam Insulation
- 16. Seamless Floor Decking
- 17. Beauflor Flooring (In Some Areas)
- 18. 1.5" Aluminum Framing



FOREST 2 0

- 1

FLOORPLANS









WARD

REFER

WARD WARD

MICRO

SHOWER (

QUEEN BED 60" x 80"

OHC PI-

QUEEN BED 60" x 80"

OHC

Понс П

U-DINETTE 45" x 82"

🗸 онс 🗸

U-DINETTE 45" x 82"

SOF/

OHC

OPT. OUTSIDE TV

MICRO

REFER

OHC

FLP

Ξ.

00

60" x 80" BUNK OR CAB W/42" TV OR 32" TV W/TWIN BEDS

2301

LED

60" x 80" BUNK OR CAB W/42" TV OR 32" TV W/TWIN BEDS bo

STORAGE

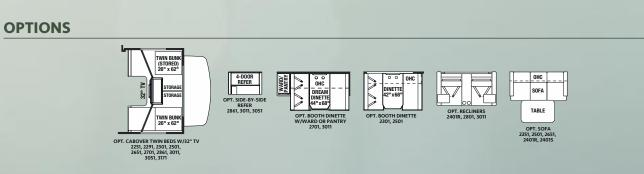
2701 DS

OPT. OUTSIDE TV

3051 S

2301

STORAGE





Forester Ford • Chevy Chassis	2251	2291	2301	2501	2651	2701	2861	3011	3051	3171
Wheelbase	158"•159"	158"•159"	158"•159"	182"•183"	193″•NA	202″•NA	202" • 203"	220" • NA	220″•NA	220"•NA
GVWR	12500 • 14200	12500 • 14200	12500 • 14200	14500 • 14200	14500 • NA	14500 • NA	14500 • 14200	14500 • NA	14500 • NA	14500 • NA
GAWRR	8500 • 9600	8500 • 9600	8500 • 9600	9600 • 9600	9600 • NA	9600 • NA	9600 • 9600	9600 • NA	9600 • NA	9600 • NA
GAWRF	4600 • 4600	4600 • 4600	4600 • 4600	5000 • 4600	5000 • NA	5000 • NA	5000 • 4600	5000 • NA	5000 • NA	5000 • NA
UVW	9660 • 9640	0 • 10452	9950 • 9890	11721 • 11500	11100 • NA	11596 • NA	12300 • 12400	12400 • NA	12848 • NA	12500 • NA
GCWR	18500 • 20000	18500 • 20000	18500 • 20000	22000 • 20000	22000 • NA	22000 • NA	22000 • 20000	22000 • NA	22000 • NA	22000 • NA
(((2840 • 4560	2500 • 3748	2550 • 4310	2779 • 2700	3400 • NA	2904 • NA	2200 • 1800	2100 • NA	1652 • NA	2000 • NA
Fuel Capacity (Gal)	55 • 57	55 • 57	55 • 57	55•57	55 • NA	55 • NA	55 • 57	55 • NA	55 • NA	55 • NA
Hitch Rating	5000/500 • 5000/500	5000/500 • 5000/500	5000/500 • 5000/500	7500/500 • 5000/500	7500/500 • NA	7500/500 • NA	7500/500 • 5000/500	7500/500 • NA	7500/500 • NA	7500/500 • NA
Length - Bumper To Bumper	23'-10" • 24'-4"	24'-6" • 25'	24'-6" • 25'	26'-11" • 27-5"	28'-4" • NA	28'-1" • NA	30'-9" • 31'-3"	32'-3" • NA	31'-11" • NA	32'-3" • NA
Exterior Height With A/C	11'-3″	11'-3″	11'-3″	11′-3″	11'-3″	11'-3″	11'-3″	11'-3″	11'-3″	11'-3″
Exterior Width	101″	101″	101″	101″	101″	101″	101″	101″	101″	101″
Interior Width	95.5″	95.5″	95.5″	95.5″	95.5″	95.5″	95.5″	95.5″	95.5″	95.5″
Interior Height Frt/Rear	84"/77"	84"/77"	84"/77"	84"/77"	84"/77"	84″/77″	84"/77"	84"/77"	84"/77"	84"/77"
Fresh/Grey/Black Water (Gal)	33.5/32/27	44/39/39	44/39/39	44/39/39	44/28/28	44/39/39	44/39/39	44/39/39	44/39/39	44/39/39
L.P. Capacity (Gal)	9.8	9.8	9.8	9.8	9.8	9.8	9.8	9.8	9.8	9.8
Awning Length	14′	15′-6″	15'-6″	18′	12'-6″	12'-6″	16′	15'-6″	18′	11′
Water Heater (Gal)	6	6	6	6	6	б	6	6	6	6
Exterior Storage (Cu. Ft.)	32	61	61	50	110.4	47	62.5	101.7	81.8	80

PAINT OPTIONS

STANDARD Exterior (Painted skirt N/A on 2251S LE)

INDIGO Full body paint

CLAY Full body paint



GVWR (Gross Vehicle Weight Rating) - is the maximum permissible weight of the unit when fully loaded. It includes all weights, inclusive of all fluids, occupants, cargo, optional equipment and accessories. For safety and product performance do NOT exceed the GVWR. GCWR (Gross Combined Weight Rating) - Is the maximum permissible loaded weight of your motor home and any towed trailer or towed vehicle. Actual GCWR of this vehicle may be limited by the sum of the GVWR and the installed hitch receiver maximum capacity rating; see hitch rating label for detail. GAWR (Gross Axle Weight Rating) - is the maximum permissible weight, including cargo, fluids, optional equipment and accessories that can be safely supported by each axle.

UWW (Unloaded Vehicle Weight)* - is the typical weight of the unit as manufactured at the factory. It includes all weight at the unit's axle(s), including full fuel, all fluids and LP Gas. The UVW does not include cargo, fresh potable water, additional optional equipment or dealer installed accessories.

CCC (Cargo Carrying Capacity)** - is the amount of weight available for fresh potable water, cargo, passengers, additional optional equipment and accessories. CCC is equal to GVWR minus UVW. Available CCC should accommodate fresh potable water (8.3 lbs, per gallon). Before filling the fresh water tank, empty the black and gray tanks to provide for more cargo capacity.

*Estimated Average based on standard build optional equipment. ** Estimated average based on standard build optional equipment.

Estimated were ge based on standard build optional equipment. Summated were ge based on standard build optional equipment. Summated were ge based on standard build optional equipment. Estimated were ge based on standard build optional equipment. Summated were ge based on standard build optional equipment. Summated were ge based on standard build optional equipment. Summated were ge based on standard build optional equipment. Summated were ge based on standard build optional equipment. Summated were ge based on standard build optional equipment. Summated were ge based on standard build optional equipment. Summated were ge based on standard build optional equipment. Summated were ge based on standard build optional equipment. Summated were ge based on standard build optional equipment. Summated were ge based on standard build optional equipment. Summated were ge based on standard build optional equipment. Summated were ge based on standard build optional equipment. Summated were ge based on standard build optional equipment. Summated were ge based on standard build optional equipment. Summated were ge based on standard build optional equipment. Summated were ge based on standard build optional equipment. Summated were ge based on standard build optional equipment. Summated were ge based on standard build be based optional equipment. Summated were ge based on standard build be based optional equipment. Summated were ge based on standard build be based optional equipment. Summated were ge based on standard build be based optional equipment. Summated were ge based on standard build be based on standard build be based optional equipment. Summated were ge based on standard build be based optional equipment. Summated were ge based on standard build be based optional equipment. Summated were get based optional equipment and based by based optional equipment. Summated were get based optional equipment and based by based optional equipment and based by based option equipment and based by based optional equipment. Summated

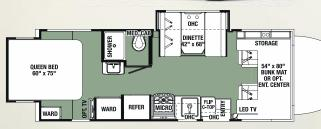
FORESTER



MERCEDES BENZ SERIES

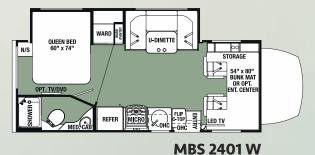
The quality you've come to expect, paired with a fuel efficient diesel platform.

NEW! Optional Trekker Low Profile Fiberglass front cap with built-in entertainment center IPO overhead bunk mat.



MBS 2401 R





MBS 2401 S

Shown in Taupe Decor



OPT. RECLINERS 2401R OHC

\$0FA

TABLE

OPT. SOFA 2401R, 2401S BlueTec Diesel Engine

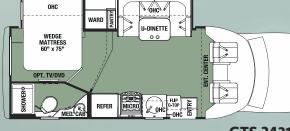
BlueTec SCR Technology is one of the world's cleanest diesel engines, delivering more power, while producing fewer emissions. The 3.0l V-6 engine boasts 188 hp and 325 lb-ft of rated torque.

Forester MBS	2401R	2401S	2401W
Wheelbase	170.3	170.3	170.3
GVWR	11030	11030	11030
GAWRR	7720	7720	7720
GAWRF	4080	4080	4080
UVW	9852	9700	9924
GCWR	15250	15250	15250
(((1178	1330	1106
Fuel Capacity (Gal)	26.4	26.4	26.4
Hitch Rating	4200/350	4200/350	4200/350
Length - Bumper To Bumper	24'-11"	24'-8"	24'-11"
Exterior Height With A/C	11'-3″	11'-3″	11'-3″
Exterior Width	94.5″	94.5″	94.5″
Interior Width	91″	91″	91″
Interior Height Frt/Rear	81"/74"	81"/74"	81″
Fresh/Grey/Black Water (Gal)	35/30/30	35/33/33	35/32/32
L.P. Capacity (Gal)	9.8	9.8	9.8
Awning Length	16′	15′-6″	16′
Water Heater (Gal)	6	6	6
Exterior Storage (Cu. Ft.)	75	67	50.3
Diazco coo pago E for chart dofinition			

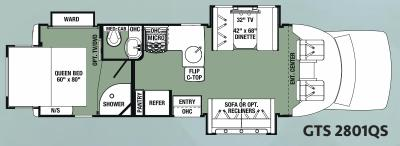
Please see page 5 for chart definitions.



The streamlined GTS is the perfect vehicle for the ultimate getaway.



GTS 2431S



OPT. RECLINERS 2801

GAWRR	9600	9600
GAWRF	5000	5000
UVW	10920	11596
GCWR	22000	22000
CCC	3580	2904
Fuel Capacity (Gal)	55	55
Hitch Rating	7500/500	7500/500
Length - Bumper to Bumper	25'-9″	30'-4"
Exterior Height with A/C	10'-8"	10'-8"
Exterior Width	97″	97″
Interior Width	91″	91″
Interior Height Front/Rear	81"/75.5"	81"/75.5"
Fresh Water (Gal)	42/39/39	43/42/28
L.P. Capacity (Gal)	9.8	9.8
Awning Length	15′-6″	18′
Water Heater (Gal)	6	6
Exterior Storage (Cu. Ft.)	37.8	73
Please see page 5 for chart definitions		

Please see page 5 for chart definitions.

FORESTER

(ESP OPOLALISET ATHMAS)				
WARRANTY	SS	_	MBS	LE
12 Months/12,000 mile basic limited warranty	S	S	S	S
Chassis warranty (see owners manual)				
SYSTEMS	SS	_	MBS	LE
Battery disconnect	S	S	S	S
Water heater bypass	S	S	S	S
(2) Deep cycle coach batteries	S	S	S	1
"Easy Access" battery in step-well	S	S	S	S
30 Amp service with detachable cord	S	S	S	S
60 Amp Progressive Dynamics Convertor	S	S	S	S
6 Gallon DSI gas/electric water heater	S	S	S	S
30,000 BTU furnace	S	S	S	S
Emergency start switch	S	S	-	S
Satellite/cable connection	S	S	S	S
13,500 BTU ceiling ducted roof air	S	S	S	S
4.0 KW Onan Microquiet generator	S	S	-	S
3.6 KW Onan LP Generator	-	-	S	—
Automatic generator transfer switch	S	S	S	_
Firestone Ride-Rite air helper springs	S	S	-	_
Water filtration system	S	S	S	-
Heated, enclosed holding tanks & valves	S	s	_	_
Arctic Package (12V tank heaters)	0	0	S	0
15K BTU A/C with heat pump	0	0	0	_
CO ₂ , LP and smoke detector	s	s	S	s
Jack digital antenna	s	s	S	s
EXTERIOR	SS	GTS	MBS	LE
2" Aluminum framed laminated sidewalls	S	s	_	S
1.5" Aluminum framed laminated sidewalls	_	-	S	_
Azdel Superlight composite substrate	s	s	S	s
Gel Coat exterior fiberglass	S	S	S	S
Block foam insulation	S	S	S	S
Power patio awning with LED light strip	S	S	S	S
Slide-out awnings	s	S	S	S
Fiberglass roof	S	S	S	S
One-piece fiberglass front cap	S	S	S	S
LED exterior lights	s	S	S	s
Exterior skirt paint	S	S	S	_
Stainless steel wheel liners	S	S	S	s
Valve stem extensions	S	S	S	S
Roto-cast storage compartments	s	S	S	S
Driver side security light	s	S	S	_
Aluminum running boards	_	_	_	0
Fiberglass running boards	s	s	S	
110V, GFI protected exterior receptacle	s	s	S	s
Tinted sliding windows	s	_	-	s
Tinted frameless windows		S	s	
Heated, remote exterior mirrors	0	0	S	0
7,500 Lbs. hitch, 7-pin connector (E450)	s	s	-	s
	S	S	_	S
5,000 Lbs. hitch, 7-pin connector (Chevy/E350)	5	3		
4,200 Lbs. hitch, 7-pin connector	-	-	-	_
Spare tire	S	S	S	_
Roof ladder (N/A 2401R)	S	-	S	S
Integrated entry step	S	S	-	S
Power entry step	-	-	S	-
Outside shower	S	S	S	-
Automatic leveling system (4-point)	0	0	-	0
Stabilizer jacks (2-point)	-	-	0	-
Full body paint	0	0	0	-
32" Outside 12V TV with DVD and speakers	~	~		
(2701DS, 3011DS, 3051S, 3171DS only)	0	0	-	-
Exterior grill with quick connect (standard 2861DS)	0	0	0	-
Black tank flush	0	0	0	-

STANDARD FEATURES AND OPTIONS

O: OPTION • S: STANDARD -: NOT APPLICABLE

CAB AREA 7" Touch screen radio with DVD, USB and Bluetooth	SS	S	MBS S	LI
Sirius tuner and antenna	S	s	S	S
Cab area privacy curtain	S	s	s	5
Ultra leather driver and passenger seats	0	0	s	
Power windows and door locks	s	s	S	S
	S	S	S	3 5
Keyless entry (N/A Chevy)	-		-	
Color back-up camera with rear view monitor	0	0	0	C
Side view cameras	0	0	0	_
GPS navigation system	0	0	0	C
Wood grain dash	0	0	S	_
Removable cab mat	-	-	S	-
Swivel driver seat (N/A Chevy, Power)	0	0	S	-
Power driver seat (Ford only)	0	0	-	-
Swivel passenger seat (N/A Chevy)	0	0	S	-
KITCHEN	SS	GTS	MBS	L
High-neck faucet	-	-	_	9
High-neck faucet with pull out sprayer	S	s	S	-
Recessed 3-burner range with flush glass cover	S	S	S	5
Range hood with fan and light	S	S	S	-
Oven IPO drawer	S	0	0	-
				_
Microwave oven	S	-	-	5
Convection microwave (Standard in 3051S)	0	S	S	
6 Cu. ft. double door refrigerator	S	S	S	
12 Cu. ft. four door refrigerator with ice maker (2861DS, 3011DS, 3051S)	0	_	_	_
Raised wood refrigerator panel (N/A 12 cu. ft.)	S	S	S	-
Full extension ball bearing drawer guides	S	S	S	-
Flip-up countertop extension	S	S	S	9
Hidden hinges	S	s	S	-
Solid surface galley	S	s	S	-
BATHROOM	SS	GTS	MBS	L
Porcelain toilet	S	S	_	-
Lightweight composite toilet with hand sprayer			S	_
Glass shower door	s	s	S	4
		S		
Towel bar, tissue, toothbrush and soap holder	S		S	_
Electric roof fan	S	S	S	-
Shower head with flexible extension	S	S	S	-
Shower skylight	S	S	S	-
BEDROOM	SS	GTS	MBS	L
Upgraded memory foam mattress	S	S	S	_
Bedspread	S	S	S	
Bedroom TV with DVD	0	0	0	-
Desk and wardrobe IPO bunks (3171DS Only)	0	-	-	-
Cedar lined closet	S	S	S	-
LIVING ROOM	SS	GTS	MBS	L
Dream dinette (N/A with U-shape dinettes)	S	S	S	
Vinyl soft touch padded ceiling	S	S	S	
Visionary pull out sofa (60" x 74") (3011DS)	S	-	_	_
32" 12V Flat panel adjustable side TV	S	S	S	
	_	_		_
Cab over cabinets with 42" TV (IPO side TV)	0	-	0	(
Cab over folding twin beds with 32" 12V TV (IPO side TV)	0	-	-	(
Black out roller shades	0	S	S	_
Surround sound	0	0	0	-
Child seat head tethers in dinette	S	S	S	-
Maxx Air fan with rain/temp sensor and power dome	S	S	S	
Glass recessed LED light fixtures	S	S	S	į.
Dual recliners IPO Sofa (3011DS, 2801QS)	0	0	_	į.
	_	S	S	
ED floor lighting	2			
LED floor lighting Dream dinette IPO U-Shape (varies)	S O	_	_	



PRE-DELIVERY INSPECTION FACILITY

20,000 square feet of quality assurance. The bare essentials for a premium product. This state-of-the-art facility gives immediate daily feedback to production for quality assurance in every unit built.



Forest River, Inc. encourages

our customers to purchase

their Forest River products

from a local dealership

following reasons:

whenever possible for the

 Forest River, Inc. dealers are independently owned and operated businesses so priority service and scheduling is at their discretion and is often provided to customers that purchased their unit at that dealership.

- 2) Purchasing locally allows customers to establish meaningful relationships with a dealer, enhancing the RV experience through assistance with product questions, user tips or RV regulations for your state or country, and much more!
- 3) Canadian customers must meet requirements to bring an RV purchased out of the country to their home. These requirements may involve additional inspections and certifications, taxes and fees. Your local Canadian Dealer is a professional at meeting these requirements.
- Scheduling timely warranty repairs and adjustments through a local dealership provides far greater flexibility and convenience to you, the customer!

It is the goal of Forest River, Inc. that all of our RV owners fully enjoy the RV experience and that customer satisfaction meets or exceeds their expectations!

24/7 EMERGENCY ROADSIDE ASSISTANCE

For a worry-free ownership experience Forest River includes one year of Coach-Net RV Technical & Roadside Assistance with each RV purchase. Whether new to the RV lifestyle or an experienced RV enthusiast, Forest River owners have 24/7 access to technical, operational and emergency road service coverage throughout the US & Canada. Coach-Net's fast, dependable service is just a phone call away.



g er. A Berkshire Hathaway company.

All information contained in this brochure is believed to be accurate at the time of publication. However, during the model year, it may be necessary to make revisions and Forest River, Inc., reserves the right to make all such changes without notice, including prices, colors, materials, equipment and specifications as well as the addition of new models and the discontinuance of models shown in this brochure. Therefore, please consult with your Forest River dealer and confirm the existence of any materials, design or specifications that are material to your purchase decision @2016 Forester - a Division of Forest River, Inc. - a Berkshire Hathaway Company 1/16

For more information please visit:

www.forestriverinc.com/forester 914 CR 1 • Elkhart, In 46514 574.262.2212 • 800.445.2825



Your Local Forester Dealer